





TRANSFORMATION STARTS AT THE SURFACE

The world of surfaces has changed forever. With solutions for new and existing concrete surfaces, *Dulux Avista* offers the best in design options to reinvigorate your home environment.

Existing surface

If you have an existing concrete space which needs rejuvenating, concrete resurfacing is a flexible and cost effective option, with a range of colours and finishes to choose from. Resurfacing is ideal for restoring tired looking concrete areas, driveways and paths, or complementing your new space with a fresh, contemporary look.

If you are after a quick refresh of your concrete surface, this can also be done using *Dulux Avista's* range of External Sealers which are designed to help protect the concrete surface while giving it a new lease of life.

New surface

Your options are endless with new concrete.

Decorative concrete can assume any shape, design, texture and pattern. With new concrete, you are starting from a clean slate and have a wide range of options to create the perfect finish for your home.


For external projects, the main applications are Coloured Concrete, Stamped Impression and Stencil Pattern.



RESURFACING


Changing the face of concrete

Transform your existing concrete surfaces to a designer finish. With concrete resurfacing you can add colour, patterns and detailed designs to your existing concrete surfaces. It is ideal for rejuvenating your driveway, outdoor entertaining areas, steps, paths and patios. There is a huge variety of colour combinations and patterns available including the popular fleck spray which allows you to customise the colour and finish to suit your home.



Resurfacing at a glance

Resurfacing can be used over existing or new concrete but is ideal for rejuvenating old tired grey concrete for a fraction of the cost of concrete removal and replacement. *Dulux Avista's* resurfacing system is a spray on or trowel applied cement-based compound around 3mm thick which bonds to existing concrete and provides a durable and abrasion-resistant textured finish. The concrete being resurfaced must be structurally sound and at least 28 days old. Resurfacing is a fast and effective way to add appeal to your home.



▲ Complement the look of your home by using a base colour and then applying a different coloured fleck coat on top to create a stylish and unique look.






RESURFACING COLOURS



Flecks for resurfacing

These are just a few of the colour combinations available. Speak to your contractor about a colour scheme to suit your home.




STENCIL PATTERN

Create your own look

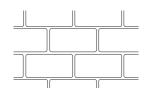
Stencil Pattern concrete is a hard-wearing and practical option which allows you to create a range of finishes through applying colours and patterns to freshly laid wet concrete or resurfaced concrete. The finished job has the attractive look of pavers, cobblestone or brick for a fraction of the price. There are a multitude of colour and pattern options which allow you to create just the right look for your home.




▲ Laying the stencil at a 45 degree angle allows you to achieve a different look. Ask your applicator about your options with the various patterns available.



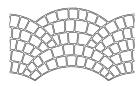
STENCIL PATTERNS



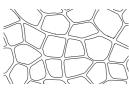
BLOCK Brick Size 398 x 192mm FD3STBLO-UNIT



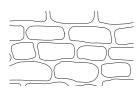
BRICK Brick Size 226 x 105mm FD3STBRI-UNIT



*Brick Size 130 x 100mm FD3STEUR-UNIT




FLAGSTONE *Brick Size 250 x 180mm FD3STFLA-UNIT




*Brick Size 300 x 100mm



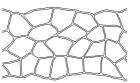
STAR COMPASS
Diameter 1.6m (N,S,E,W
Letters Available)
FD30WCOM-UNIT



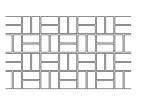
COBBLE HEADER COURSE Brick Size 195 x 130mm FD3HCCOB-UNIT



RUSTIC BRICK *Brick Size 230 x 140mm FD3STRUS-UNIT



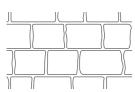
BUSHROCK *Brick Size 230 x 225mm FD3STBUS-UNIT



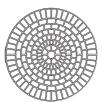
BASKET WEAVE Brick Size 195 x 90mm FD3STBAS-UNIT



KEYSTONE*Brick Size 200 x 150mm
FD3STKEY-UNIT



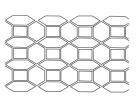
COBBLESTONE
*Brick Size 235 x 126mm
FD3STCOB-UNIT



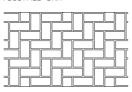
ROSETTE
Diameter 0.9m/1.6m
FD3WCIRM-UNIT (1600mm)
FD3WCIRS-UNIT (900mm)




*Brick Size 195mm x 105mm FD3HCBRI-UNIT



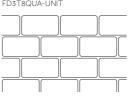
MEDITERRANEAN
Rectangle 172 x 116mm
FD3STMED-UNIT



CLASSIC HERRINGBONE *Brick Size 195 x 90mm FD3STCLA-UNIT



8" QUARRY TILE Tile Size 195 x 195mm FD3T8QUA-UNIT



REGAL TILE Tile Size 267 x 138mm FD3STREG-UNIT



ANTIQUE TILE
Tile Size 264 x 264mm
FD3STANT-UNIT



*Brick Size 240 x 237mm FD3STCON-UNIT

10" DIAMOND TILE

FD310DIA-UNIT

ASHLAR SLATE

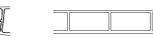
*Brick Size 257 x 155mm FD3STASH-UNIT

RANDOM BLUESTONE

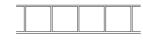
FD3STRAN-UNIT

*Brick Size 197 x 140mm

Tile Size 262 x 262mm, Diamond Size 100 x 100mm



EDGE BRICK HEADER COURSE Brick Size 225 x 105mm FD3HCEDG-UNIT



KEYSTONE HEADER COURSE

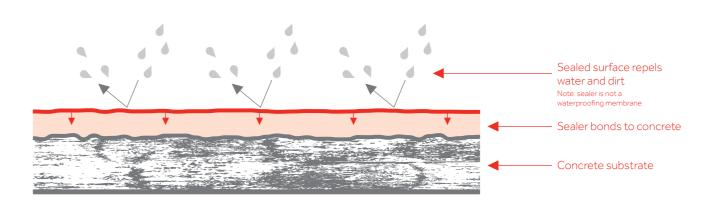
*Brick Size 180 x 100mm FD3HCKEY-UNIT

LARGE TILE HEADER COURSE Brick Size 265 x 265mm FD3HCLAR-UNIT

SEALERS

Sealing at a glance

Concrete sealers protect your concrete surfaces and produce an attractive finish that is easier to clean and maintain. The sealer works by blocking the pores of the concrete and providing a protective layer that helps stop dirt becoming ingrained and reduces colour fading. *Dulux Avista* sealers can be used on freshly laid substrates, or to refresh and maintain a previously laid concrete surface. They can also be used on exposed aggregate, stencilled concrete or stamped concrete. When mixed with *Dulux Avista* Colour Concrete Sealer Tints, sealers can also add colour to the substrate whilst also protecting it.





(*) = sizes within the stencil pattern may vary, therefore the average size is an indication only.

CONCRETE SEALER COLOURS



*Dulux Avista Coloured Sealer 10L is pre-tinted.

COLOURED CONCRETE

Coloured Concrete is an economical and practical way to blend your concrete surfaces with the colours around your home. The range of natural colours can be used in stencilled, stamped and plain concrete surfaces.

Colour Through

Colour Through allows a full depth colour by mixing the product into ready mixed concrete. In a range of earthy colours, Colour Through can be used for colouring standard concrete, exposed aggregate and polished concrete.



9

COLOUR THROUGH COLOURS



Colour Hardener

Colour Hardener achieves its colour by working an oxide hardener into the surface of freshly laid wet concrete. This not only provides a strong even colour but also strengthens the surface to provide more resistance to chipping and scratching than plain uncoloured concrete. Refer to stencil options on page 6.

COLORBOND® and ® colour names are registered trade marks of BlueScope Steel Limited.

[™] colour names are also trade marks of BlueScope Steel Limited.

COLOUR HARDENER COLOURS



Approximate matches for a number of these colours are available in Coloured Sealer. Please refer to the separate Dulux Avista Colour Sealer colour chart

Colours shown in this brochure are intended as a guide only. As the ingredients within the products are derived from natural sources, colours may vary from batch to batch. Variations in colour and shading may also occur depending on the job conditions, chosen texture and finishing practices employed by your concrete contractor.

STAMPED IMPRESSION

Makes an impression that lasts

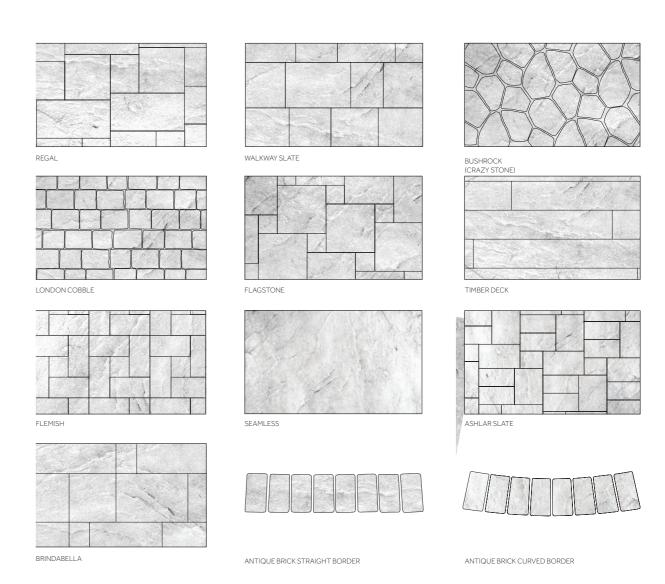
Stamped Impression concrete allows you to recreate the distinctive effect of slate, stone, tiles or even timber around your home. The patterns are stamped into the wet concrete when it is poured and colour is also added. Choose from a range of contemporary and traditional patterns combined with a wide range of colours to create that stylish finish for your home. Add that extra wow factor by combining colours to create a two toned appearance.






▲ Create a two-toned appearance by combining colours. Select a base colour and different colour release agent to achieve a greater depth of colour to the finish.

STAMPED IMPRESSION **PATTERNS**



Release Agents for Stamped Concrete



PRODUCT INFORMATION

DULUX AVISTA EXTERIOR PRODUCT RANGE

Product type	Product		Description	Where to use	Finish/ appearance	Apply with
Concrete Sealer	Dulux Avista Concrete Sealer General Purpose	Dudas AVSTA	A durable protective clear coating for all types of exterior concrete surfaces.	Stamped, stencilled, resurfaced, coloured concrete and pavers.	Matt and Semi gloss	Solvent resistant broom, roller or sprayer.
	Dulux Avista Extended Wear Concrete Sealer	Dulux AVISTA	A highly durable protective clear coating for all types of exterior concrete surfaces.	Stamped, stencilled, resurfaced, coloured concrete and pavers.	Semi gloss	Solvent resistant broom, roller or sprayer.
	Dulux Avista Exposed Aggregate Concrete Sealer	Dullax AVISTA	Provides a protective clear coating and can be used on both new and old exposed aggregate surfaces.	Exposed aggregate surfaces including driveways and paths.	-	Solvent resistant broom, roller or sprayer.
	Dulux Avista Concrete Sealer Pre-Sealer	Dutex AVISTA	A solvent based clear coating for use as a sacrificial sealer coating.	Freshly laid concrete	-	Solvent resistant broom, roller or sprayer.
	Dulux Avista Concrete Sealer Tintable Base	Duhux AVISTA	To be mixed together with Dulux Avista Concrete Sealer Colour Tint to provide a protective coloured coating.	Stamped, stencilled, resurfaced, coloured concrete and pavers.	Semi gloss	Solvent resistant broom or roller.
	Dulux Avista Concrete Sealer Colour Tints	Dutus AVISTA	To be mixed together with Dulux Avista Concrete Sealer Tintable Base to provide a protective coloured coating to re-colour or refresh most exterior concrete surfaces.	Stamped, stencilled, resurfaced, coloured concrete and pavers.		_
	Dulux Avista Coloured Concrete Sealer	Dultax AVISTA	A pre-tinted solvent based sealer that provides a protective coloured coating.	Stamped, stencilled, resurfaced, coloured concrete and pavers.	Semi gloss	Solvent resistant broom or roller.
	Dulux Avista Waterbased Concrete Sealer	Date:	Provides a durable protective clear coating.	Interior and exterior concrete surfaces including: pavers, stamped/stencilled/coloured concrete, exposed aggregate concrete, rock and block walls.	Semi gloss	Broom, roller or sprayer.
	Dulux Avista Waterbased Colour Tint *can also be used in resurfacing	AVISTA	Designed for tinting <i>Dulux</i> Avista waterbased products. It cannot be used with solvent based systems.	-	-	-
	<i>Dulux Avista</i> Slip Reducing Additive Powder		Used with <i>Dulux Avista</i> sealers to increase the slip resistance of sealed surfaces.	Compatible with solvent and waterbased systems.	-	Roller

Approx coverage rate	Number of coats	Recoat time	Clean up with	Sizes available	Product code
Covers 3-6m² oer litre	2 coats	2 hours	<i>Dulux Avista</i> Solvent	4L 10L 20L 200L	Semi gloss FD278050-4L FD278050-10L FD278050-20L FD278050-200L Matt FD278055-20L
Covers 3-6m² per litre	2 coats	2 hours	<i>Dulux Avista</i> Solvent	20L 200L	FD278053-20L FD278053-200L
Covers 3-5m ² per litre	2 coats	3 hours	Dulux Avista Solvent	20L	FD278054-20L
Covers 3-5m² per litre	1-2 coats	2 hours	<i>Dulux Avista</i> Solvent	20L	FD278052-20L
Covers 3-5m ² per litre	2 coats	2 hours	<i>Dulux Avista</i> Solvent	19L	FD278051-19L
	_	_	<i>Dulux Avista</i> Solvent	1L	FD200646-1L Lite Mocha FD200648-1L Brick Red FD200652-1L Dark Terracotta FD200654-1L French Grey FD200655-1L Light Terracotta FD200656-1L Merino FD200656-1L Sandy Beige FD200661-1L Cream FD200662-1L Silver Sands FD200664-1L Gunmetal FD200666-1L Charcoal FD200667-1L Jet Black FD200670-1L Granite FD200670-1L Granite FD200672-1L Bluegum FD200560-1L Monument® FD200560-1L Monument® FD200560-1L Paperbark® FD200562-1L Woodland Grey® FD200563-1L Shale Grey™
Covers 3-5m² per litre	2 coats	2 hours	<i>Dulux Avista</i> Solvent	10L	FD278060-10L Charcoal FD278061-10L New Bluestone FD278062-10L French Grey
Covers 5-10m² per litre	2-3 coats	2 hours	Water	20L	FD278009-20L
-	-	-	Water	400ml	FD178082-400ml Silver Grey FD178168-400ml White FD178169-400ml Black FD178170-400ml Bright Yellow FD178171-400ml Bright Red FD178172-400ml Bright Green FD178173-400ml Bright Blue
250 grams to 10 litres or 500 grams to 20 litres	To be applied only in the final coat of sealer	-	-	250g	FD278014-250G

 $COLORBOND@ \ and @ \ colour \ names \ are \ registered \ trade \ marks \ of \ BlueScope \ Steel \ Limited. \ {}^{TM} \ colour \ names \ are \ also \ trade \ marks \ of \ BlueScope \ Steel \ Limited.$

DULUX AVISTA EXTERIOR PRODUCT RANGE

Product type	Product		Description	Where to use	Finish/ appearance	Apply with
Concrete Sealer	Dulux Avista Slip Reducing Additive Crushed Glass		A coarse granulated glass product to increase the slip resistance of sealed surfaces.	Compatible with solvent and water based systems	-	Cast by hand
	<i>Dulux Avista</i> Sealer Stripper	ANTA I	A gel based stripper that can be used to remove both solvent and waterbased sealers from concrete surfaces. Its penetrating performance allows for multiple layers of sealer to be stripped in a single application.	On both solvent and waterbased sealers on concrete surfaces.	-	Roller or paint brush
Concrete Resurfacing	Dulux Avista Resurfacing Primer	ANSTO N	A waterbased primer used to prepare the surface prior to the application of <i>Dulux Avista</i> Resurfacing Compound. Resurfacing Primer can also be used as a primer for <i>Dulux Avista</i> Patch Repair Compounds.	Any concrete surface	-	Apply with Broom, roller or sprayer
	Dulux Avista Resurfacing Base Compound	AVISTA	A decorative coloured concrete coating suitable for application over existing cured concrete surfaces.	Driveways, patios, pool surrounds, house and commercial decorative floors and certain road applications.	Dependent on finish	Spray or trowel
	Dulux Avista Colour Oxide	Dodox AVSTA	Designed to be used for colouring cement, mortar, rendering and grout mixes and is also used as the colour tint with the <i>Dulux Avista</i> Resurfacing Base Compound.	_	-	_
	Dulux Avista Resurfacing Colour Compound	AVISTA	A decorative coloured concrete coating suitable for application over existing cured concrete surfaces.	Driveways, patios, pool surrounds, house and commercial decorative floors and certain road applications.	Dependent on finish	Spray or trowel
	Dulux Avista Resurfacing Accelerator	Chair AVSTA	For use with the <i>Dulux Avista</i> Resurfacing System to speed up drying times in cooler temperatures.	-	-	To be mixed with Dulux Avista Colour Oxide.
	Dulux Avista Colour Stain	AMSTA	Can be used to colour plain, resurfaced, stamped and polished concrete and to create a range of effects and tones. Can also be used on cured concrete.	Plain, resurfaced, stamped and polished concrete	-	Flood & squeegee, roller, pad, sponge, spray or brush.

Approx coverage rate	Number of coats	Recoat time	Clean up with	Sizes available	Product code
Covers 100-150m² per 5kg depending on the degree of grip required	To be applied only after the first coat of sealer and then to be overcoated with second coat.	17	-	5KG	FD278015-5KG
Covers 0.5m ² per litre	-	Drying time: 15-20 mins for waterbased sealers, 1 hour for solvent based sealers	Water	20L	FD278017-20L
Approximately 10m² per litre of diluted primer depending on the porosity of the concrete	1 coat	Drying time: 2-4 hours	Should be removed from tools, equipment and mixers with clean water immediately after use.	10L	FD578046-10L
20-24m² spray per coat	2 coats, plus extra 1 coat for flecks or stencil	Drying time: Determined by dry test	Water	20KG	FD500998-20KG
_	_	_	_	1KG	FD500760-1KG Black FD500761-1KG Bluestone FD5007892-1KG Granite FD500763-1KG Brick Red FD500766-1KG Charcoal FD500767-1KG Chocolate FD500769-1KG Chestnut FD500770-1KG Dark Terracotta FD500772-1KG French Grey FD500773-1KG Gunmetal FD500775-1KG Lite Mocha FD500776-1KG Light Terracotta FD500777-1KG Merino FD500779-1KG Sandstone FD500780-1KG Sandy Beige FD500784-1KG Silver Sands FD500784-1KG White FD500784-1KG Bluegum FD500785-1KG Slate Grey FD500786-1KG Cream
20-24m² spray per coat	2 coats (minimum)	Drying time: Determined by dry test	-	20KG	FD500819-20kg Charcoal FD500820-20kg Bluestone FD500821-20kg French Grey FD500897-20kg Gunmetal
Maximum accelerator ratios will cover 8 bags, minimum 11 bags.	_	-	_	4L	FD578085-4L
Generally, 1 litre of final mix covers 10m².	-	-	Water	1L	FD178174-1L Blue FD178175-1L Yellow FD178176-1L Red FD178177-1L White FD178178-1L Brown FD178179-1L Green FD178180-1L Black FD178181-1L Marigold

DULUX AVISTA EXTERIOR PRODUCT RANGE

Product type	Product	Description	Where to use	Finish/ appearance	Apply with
Wet Concrete	Dulux Avista Colour Hardener	A coloured cement based powder designed to colour and harden concrete surfaces.	Over freshly poured concrete	Dependent on finish	Hand casting
	Dulux Avista Colour Through Oxide	Used for full depth colouring of ready mixed concrete.	Mixed into wet concrete	-	_
	Dulux Avista Stamped Liquid Release Agent	Used in the stamped impression concrete process to release the stamping mould from the concrete surface.	Wet concrete	-	Spray
	Dulux Avista Stamped Concrete Powder Release Agent	Used in the stamped impression concrete process to release the stamping mould from the concrete surface.	Wet concrete	-	Long bristled brush
	Dulux Avista Exposed Aggregate Surface Retarder	A ready to use waterbased retarder to reveal the aggregate content of the mix.	Freshly laid concrete	_	Spray
Concrete Repair	Dulux Avista Epoxy Concrete Crack Repair Kit *interior and exterior use	A 2 component low viscosity epoxy resin system to which clean fine sand can be added to produce a mortar for filling cracks in concrete.	Any concrete surface	-	Pour or trowel
	Patch Repair Compound 0-10mm *interior and exterior use	A high strength mortar for repairing concrete surfaces. It is designed for small concrete repairs and can be applied from feather edge up to 10mm.	Any concrete surface	-	Trowel
	Dulux Avista Patch Repair Compound 3-40mm *interior and exterior use	A high strength mortar for repairing concrete surfaces. It can be applied up to a maximum thickness of 40mm.	Any concrete surface	-	Trowel

Approx	Number	Recoat time	Clean up	Sizes	Product code
coverage rate 20 kg bag covers 8-15m² or as specified	of coats Lighter colours: 3 coats Darker colours: 2 coats	Drying time: 14-30 days sealing	with _	available 20KG	FD700791-20KG Jet Black FD700792-20KG Bluestone FD700793-20KG Brick Red FD700797-20KG Charcoal FD700798-20KG Chestnut FD700802-20KG Dark Terracotta FD700804-20KG Desert Sand FD700804-20KG French Grey FD700806-20KG Gunmetal FD700806-20KG Light Terracotta FD700809-20KG Lite Mocha FD700810-20KG Merino FD700811-20KG Sandstone FD700812-20KG Sandy Beige FD700997-20KG Slate Grey
Generally 1 or 2 bags per cubic metre using grey or off-white cement at 25-32 mpa – refer to Dulux Avista Integral Colour chart for dosage rates. A higher dosage may be required for higher strength concrete.	_	-	_	9KG 10KG	FD778126-10KG Oxford Grey/Black FD778125-10KG London Stone/ Black Knight FD778129-9KG Slate FD778111-10KG Pluto FD778118-10KG Cinnamon/ Cuban Brick FD778110-10KG Classic Mocha FD778100-10KG Coastal Stone FD778097-10KG Ghost Grey FD778116-10KG Nickel FD778112-10KG Light Toffee FD778120-10KG Copper
15L covers 60-80m ²	A stronger secondary colour effect can be achieved by spraying further Liquid Release Agent over the surface after stamping. This can also be done after the concrete is hardened, but before sealing.	Drying time: 3-4 days	Dulux Avista Solvent	15L	FD778160-15L
10kg pail covers 60-80m²	-	Drying time: Approx 24 hours to harden	Detergent and water	10KG	FD700822-10KG Bluestone FD700823-10KG Charcoal FD700824-10KG Chocolate FD700825-10KG Coffee FD700826-10KG Light Terracotta FD700827-10KG Jet Black
Covers 3-5m ² per litre	1–2 coats	Drying time: 3-24 hours	Water	20L	FD778167-20L
-	-	Drying time: 6-12 hours	<i>Dulux Avista</i> Solvent	1.5L	FC378187-1.5L
1m² at 10mm thick	-	Drying time: Variable with thickness	Water	20KG	FC378185-20KG
0.28m² at 40mm thick	-	Drying time: Variable with thickness	Water	20KG	FC378186-20KG

FAQ

How do I find a contractor for my job?

Call our Customer Service team on 1800 801 108 to find a contractor in your area.

Can I resurface a new concrete slab?

Yes, as long as it has cured for at least 28 days.

Is resurfacing expensive?

Resurfacing an existing concrete surface is usually more cost-effective than replacing it with new concrete. Rates generally vary from \$45-\$75 per square metre depending on preparation required and style/design specified.

How long does resurfacing take?

It will normally take 2 days to resurface and seal an average size driveway.

How do I know when my driveway needs to be resealed?

If your pavement looks faded, patchy or dull when dry but appears ok when wet, it is time to reseal. Apply the appropriate *Dulux Avista* sealer to properly prepared and dry surfaces as per the label instructions.

How do I keep my sealed surface looking good?

To keep your sealed surface looking good for longer it is recommended you sweep the surface regularly to avoid excessive dirt ingress. You should also keep the surface clean by using a general purpose cleaner, and if any oil spills occur, stop the spread by quickly covering with absorbent material.



Dulux Avista 1956 Dandenong Rd Clayton VIC 3168 ABN 80 069 961 968

Distributed in New Zealand by: Concrete Plus Limited 150 Hutt Park Rd, Gracefield Telephone: 0800 657 156

Call our Customer Service Team on 1800 801 108 to get more information on Dulux Avista products or to find a contractor in your area. | www.duluxavista.com.au

Front Cover

Finish: Resurfacing. Base Colour: Bluestone. Fleck Colours: Silver Sands and Black.

Colours shown in this brochure are intended as a guide only. As the ingredients within the products are derived from natural sources, colours may vary from batch to batch. Variations in colour and shading may also occur depending on the Job conditions, chosen texture and finishing practices employed by your concrete contractor ® Avista is a registered trade mark. ® Dulux is a registered trade mark of Dulux Group (Australia) Pty Ltd.